BYTE YARN

"SEATTLE" PULLOVER





D&R n° 67

Size: S - M - L - XL Level: Intermediate

Materials: Adriafil Byte turquoise (82) 11-12-12-13 balls, size 4 mm (6US-8UK) and 4,5 mm (7US-7UK) straight knitting needles; size 4 mm (6US-8UK) double-pointed needles or a size 4 mm (6US-8UK) circular needle.

Tension: Using size 4,5 needles, 20 sts and 28 rows in Stocking st = 10x10 cm (4x4"). Take time to check tension and switch needles if necessary.

Stitches:

2x2 Ribbing: alternately K2, P2.

2nd row: knit into knit, purl into purl. Repeat the 2nd row.

Stocking st: on right side knit, on wrong side purl.

Bobble: work into 1 stitch: K1, YO, K1, YO, K1 (= 5 sts). Turn and P5, turn and K5, turn and P5, turn and K5, turn and P5, turn and

Instructions:

Back: Using size 4 needles, cast on 122-130-138-146 sts and work in 2x2 Ribbing for the next 4 cm (1 5/8"). In the last row decrease 1 st. Work 6 rows in Stocking st over 121-129-137-145 sts.


Now work 4-6-6-8 sts Stocking st for the next 25 rows, 17 sts following chart B, 7-8-10-11 sts Stocking st, 17 sts following chart B, repeat from * and finish with 4-6-6-8 sts Stocking st. You have a total of 5 heart motifs in Bobble pattern.

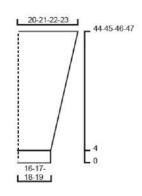
Continue to work in Stocking st until total length is 50-51-52-53 cm (19 3/"-20 1/8"-20 1/2"-20 7/8"). Neck shaping: Bind off (cast off) the center 47-51-55-59 sts and finish each half separately. At neck edge continue to bind off (cast off) 1 time 4 sts and 1 time 2 sts, every 2nd following row. Shoulders: when total length is 52-53-54-55 cm (20 1/2"-20 1/8"-21 1/4"-21 1/5/8") bind off (cast off) the rem 31-33-35-37 sts.


Front: Work same as back until total height is 22 cm (8 5/8"). Work 22-26-30-34 sts in Stocking st, 37 sts following chart A and 62-66-70-74 sts in Stocking st for the next 53 rows. Continue to work in Stocking st until total height is 46-47-48-49 cm (18 1/8"-18 ½"-18 7/8"-19 ¼"). Neck shaping: bind off (cast off) the center 23-27-31-35 sts and finish each half separately. At neck edge continue to bind off (cast off) 1 time 6 sts, 1 time 4 sts, 1 time 3 sts, 1 time 2 sts and 3 times 1 st, every 2nd following row. Shoulder: bind off (cast off) the rem 31-33-35-37 sts at the same height as back.


Sleeves: Using size 4 needles cast on 66-70-74-78 sts and work 4 cm (1 5/8") in 2x2 Ribbing. In the last row decrease 1 st. You have 65-69-73-77 sts. Using size 4,5 needles continue to work in Stocking st for the next 6 rows. Now work 2-4-6-3 sts in Stocking st, 1 bobble, *4 sts in Stocking st, 1 bobble, repeat from *. Finish row with 2-4-6-3 sts in Stocking st. Continue to work in Stocking st and from here on shape sleeve by increasing 8 times 1 st at both edges, every 13 rows. Continue to work in Stocking st across 81-85-89-93 sts until total height is 44-45-46-47 cm (17 3/8"-17 $\frac{3}{4}$ "-18 $\frac{1}{8}$ "-18 $\frac{1}{2}$ ") and bind off (cast off) sts loosely.

Finishing: Sew the shoulder seams. Border: using the circular needle pick up 134-142-150-158 sts along front and back neck and work 3 cm (1 $\frac{1}{4}$ ") in 2x2 Ribbing. Bind off (cast off) the sts loosely in 2x2 Ribbing. Sew in the sleeves, matching center of sleeve to shoulder seam. Sew side and underarm seams.









D&R n° 67

